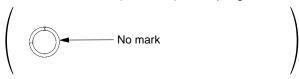
Front Suspension Adjustments

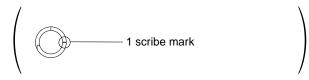
Fork Oil Capacity:

Standard 25.12 lbf/in (4.4 N/mm) Fork Spring




Standard oil capacity	11.6 US oz (342 cm ³)	
Maximum oil capacity	12.3 US oz (363 cm ³)	Slightly stiffer as it nears full compression.
Minimum oil capacity	9.7 US oz (286 cm ³)	Slightly softer as it nears full compression.

Optional Softer 23.98 lbf/in (4.2 N/mm) Fork Spring



		1
Standard oil capacity	11.7 US oz (347 cm ³)	
Maximum oil capacity	12.4 US oz (368 cm ³)	Slightly stiffer as it nears full compression.
Minimum oil capacity	9.8 US oz (291 cm ³)	Slightly softer as it nears full compression.

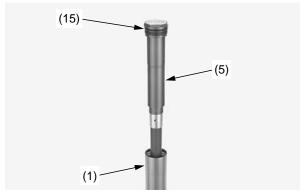
Optional Stiffer 26.20 lbf/in (4.59 N/mm) Fork Spring



Standard oil capacity	11.7 US oz (345 cm ³)	
Maximum oil capacity	12.4 US oz (366 cm ³)	Slightly stiffer as it nears full compression.
Minimum oil capacity	9.7 US oz (288 cm ³)	Slightly softer as it nears full compression.

Be sure the oil capacity is the same in both fork legs.


- 16. Install a new O-ring (15) on the fork damper assembly (4). Apply the recommended fork oil to the O-ring.
- 17. Pull up the fork assembly (1) slowly and install the fork damper assembly (5) into the outer tube.



- (1) fork assembly
- (15) O-ring
- (5) fork damper assembly
- 18. Insert both fork legs into the fork clamps.

 Tighten the fork bridge lower pinch bolts (16) to the specified torque:

 15 lbf-ft (20 N·m, 2.0 kgf·m)



(16) fork bridge lower pinch bolts

(cont'd)