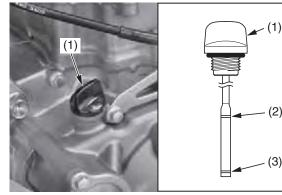
## Checking & Adding Oil

- 1. Run the engine at idle for 3 minutes, then shut it off.
- 2. Wait 3 minutes after shutting off the engine to allow the oil to properly distribute itself in the engine.
- 3. Support the CRF in an upright position on a level surface.
- 4. Remove the engine oil fill cap/dipstick (1), wipe it clean, and insert it without screwing it in. Remove the oil fill cap/dipstick.
- 5. Check that the oil level is between the upper (2) and lower (3) level marks on the engine oil fill cap/dipstick.
  - If the oil is at or near the upper level mark, you do not have to add oil.
  - If the oil is below or near the lower level mark, add the recommended oil until it reaches the upper level mark. (Do not overfill.)


Reinstall the engine oil fill cap/dipstick. Repeat steps 1-5.



(1) engine oil fill cap/dipstick(2) upper level mark(2) lower level mark

(3) lower level mark

- 6. Check that the O-ring (4) is in good condition and replace it if necessary.
- 7. Reinstall the engine oil fill cap/dipstick (1).



engine oil fill cap/dipstick
 O-ring

8. Check for oil leaks.

## **Changing Engine Oil & Filter**

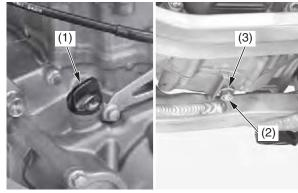
- 1. Run the engine at idle for 3 minutes, then shut it off.
- 2. Support the CRF in an upright position on a level surface.
- 3. Remove the engine oil fill cap/dipstick (1) from the left crankcase cover.
- 4. Place an oil drain pan under the engine to catch the oil. Then remove the engine oil drain bolt (2) and sealing washer (3).
- 5. With the engine stop button pushed, repeat kickstarter operation approximately five times to drain the engine oil completely.
- 6. After the oil has drained, apply engine oil to the drain bolt threads and seating surface, then tighten it with a new sealing washer to the specified torque:
  12 lbf ft (16 N m 1 C lof m)

12 lbf·ft (16 N·m, 1.6 kgf·m)

Pour the drained oil into a suitable container and dispose of it in an approved manner (page 146).

## NOTICE

*Improper disposal of drained fluids is harmful to the environment.* 



engine oil fill cap/dipstick
 engine oil drain bolt
 sealing washer (new)

(cont'd)