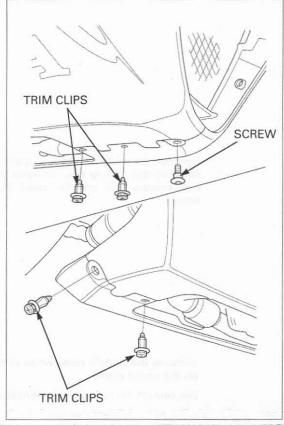
UNDER COWLS/MIDDLE COWLS

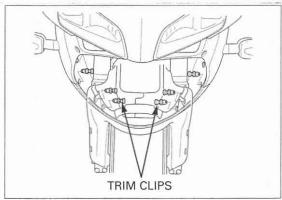
REMOVAL

and grooves.

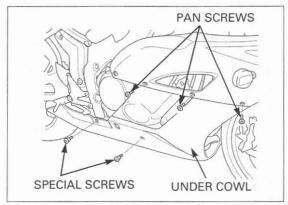
Be careful not to Remove the special screw and four trim clips from damage the tabs the bottom of the under cowls.



Remove the six trim clips from the inner lower cowl and inner middle cowl.



Remove the under cowl-to-middle cowl pan screws. Remove the under cowl mounting special screws and then remove the under cowls and inner lower cowl.



Contents Chapter 3