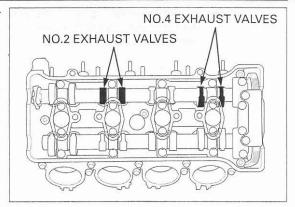
MAINTENANCE


Record the clearfor reference in shim selection if VALVE CLEARANCE: required.

Check the valve clearance for the No.2 and No.4 cylance for each valve inder exhaust valves using a feeler gauge.

adjustment is EX: 0.30 ± 0.03 mm (0.012 ± 0.001 in)



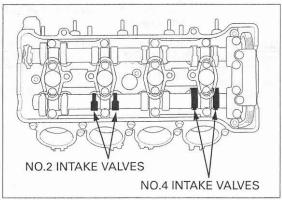
Turn the crankshaft clockwise 1/2 turn (180°), align the "T" mark on the crankshaft position sensor rotor with the index mark on the right crankcase cover.



for reference in shim selection if VALVE CLEARANCE: required.

Record the clear- Check the valve clearance for the No.2 and No.4 cylance for each valve inder intake valves using feeler gauge.

adjustment is IN: 0.16 ± 0.03 mm $(0.006 \pm 0.001$ in)



Turn the crankshaft clockwise 1/2 turn (180°), align the index line on the crankshaft position sensor rotor so that it is facing up as shown.

