MAINTENANCE

Fill the recommended engine oil up to the upper level line.

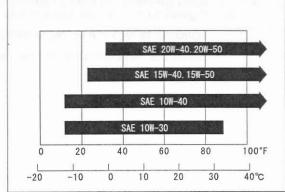
shown in the chart may be used when the average temperature in your riding area is within

the indicated range.

Other viscosities RECOMMENDED ENGINE OIL:

Pro Honda GN4 or HP4 (without molybdenum additives) 4-stroke oil or equivalent motor oil API service classification: SG or higher JASO T 903 standard: MA Viscosity; SAE 10W-40

Reinstall the oil filler cap.




ENGINE OIL & FILTER CHANGE

Change the engine oil with the warm on level ground to assure complete


Start the engine and let it idle for 3 - 5 minutes. Stop the engine and wait 2 - 3 minutes. and the motorcycle Hold the motorcycle in an upright position.

Remove the under cowls (page 3-7).

draining. Remove the oil filler cap.



Remove the drain bolt and sealing washer, drain the oil completely.



Remove and discard the oil filter cartridge using the special tool.

TOOL:

Oil filter wrench

07HAA-PJ70101

