

TRANSMISSION/GEARSHIFT LINKAGE

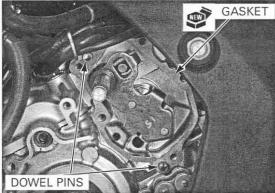
Check the dust seal for wear or damage. Check the needle bearing for wear or damage.




INSTALLATION

Install the gearshift spindle and washers.







Install a dowel pins and new gasket.

Install the gearshift linkage cover being careful not to damage the oil seal lips.

Apply a locking Install and tighten the linkage cover bolts. agent to the threads of the bolt indicated.

Chapter 12