
Install the valve spring retainer.

To prevent loss of tension, do not compress the valve spring more than necessary. Install the valve spring cotters using the spring compressor.

TOOL:

Valve spring compressor

07757-0010000

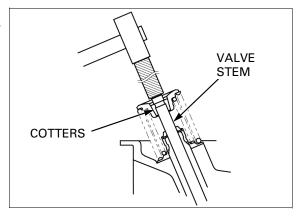


Support the cylinder head.

Tap the valve stems gently as shown to seat the cotters firmly.

Install the following:

- Spark plug (page 4-8)
- ECT sensor (page 6-52)
- O₂ sensor (page 6-55)




CYLINDER HEAD/CAMSHAFT HOLDER INSTALLATION

Check the cylinder and crankcase mating area for oil leaks.

If leaking, remove the cylinder and replace the cylinder gasket with a new one (page 10-4).

Install the dowel pins and a new gasket onto the cylinder.



Route the cam chain through the cylinder head and install the cylinder head onto the cylinder.

Install the dowel pins.

